Prizmatix

Optogenetics-LED-Lime-Green

Fiber Coupled Green LED for Optogenetics in Freely Moving Animals

Ver. 01

Introduction

The Prizmatix Optogenetics-LED-Lime-Green module is specially designed to provide high power Lime-Green light to activate Archaerhodopsin (Arch) or other Green light activated opsins in optogenetics experiments with freely moving mammals. This LED source provides powerful light irradiance of >400 mW/mm² at fiber optic cannula tip following all fiber-optic connections including Rotary Joint.



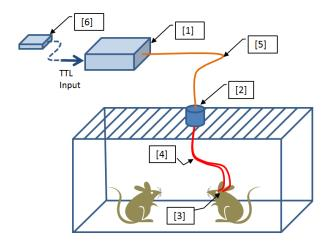
Key Features

- High power density (>400 mW/mm²) at fiber optic cannula's tip following all connections.
- Unique large LED enables bilateral illumination with single LED and rotary joint for significant cost saving and without compromising power at optogenetics implant tip.
- Extremely Low Torque LED-compatible rotary joint suitable for even the smallest animals.
- Precisely adjustable power by 10 turns potentiometer.
- Opto-isolated both Analog and TTL inputs to eliminate ground-loops.
- Analog input (0-5V) for power control.
- USB control (optional).
- Instant warm up time.

Optogenetics Toolbox for Free Moving Animals Experiments:

Prizmatix offers a wide range of standard and customized items comprising the Optogenetics Toolbox. The most useful items for optogenetics experiments in free-moving animals are:

- [1] Optogenetics-LED-Lime-Green
- [2] Extremely low friction Rotary-Joint
- [3] Fiber Optics Cannulae
- [4] Single or Dual Fiber for bilateral activation
- [5] Fiber patch cord
- [6] Pulser / PulserPlus pulse generator module with Windows software



For more information on items 2-6 please see Optional Accessories section below.

Main Office European Sales Office North America Sales Office Phone: +972-72-2500096 Phone: +44 (0) 77-9172-9592 +1-(248)-436-8085 Phone: Fax: +44 (0) 20-7681-2977 +972-72-2500097 +1-(248)-281-5236 Fax: Fax: sales.usa@prizmatix.com sales@prizmatix.com sales.europe@prizmatix.com Azrieli Center, Holon, Israel

Prizmatix

Optical Specifications:

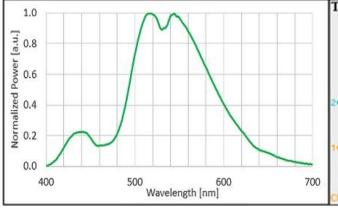
Wavelength		See Spectrum
Spectrum half width	nm	~90
Optical Power from 200um NA0.66 fiber (1m)	mW	>36
Optical Power from 250um NA0.66 fiber (1m)	mW	>60
Optical Power from 500um NA0.63 fiber (1m)	mW	>180
Optical Power from 1000um NA0.63 fiber (1m)	mW	>670
Optical Power from 1500um NA0.63 fiber (1m)	mW	>1100

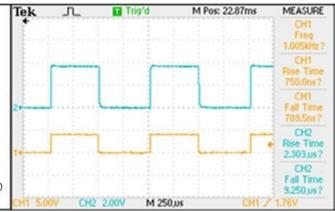
Optical power and irradiance data for full Optogenetics system including			
Optogenetics-LED-Lime-Green, fiber patch cord, Rotary Joint, Dual / Single fiber and fiber			
optic cannula (implant):			
Optical Power from 200um cannula	mW	>13	
Optical Power from 250um cannula	mW	>22	
Optical Power from 500µm cannula	mW	>50	
Irradiance from 200um cannula	mW/mm²	>400	

Idea!



Prizmatix's unique large emitter LEDs enable bilateral stimulation with a single low cost light source and simple one channel rotary joint. Using a simple Y-shaped fiber bundle at the rotary joint will double the amount of light delivered to the brain, each branch, delivering virtually the same power as a single fiber. This results in significant cost saving in setting up bilateral brain activation and silencing systems, compared to alternative light sources.





- Optogenetics-LED-Lime-Green spectrum
- Optogenetics-LED-Lime-Green Rise/Fall Time. Ch1 – TTL input, Ch2 Photodiode measurement

Electrical Specifications:

Digital modulation inputs		Optically isolated TTL		
Connector for TTL and Analog input		BNC		
Digital modulation frequency	Hz	DC-30000		
Rise / Fall time (10% - 90%)	μs	<3 / <10		
Analog input voltage range	V	0-5		
Input Voltage	V	12		
Power Adaptor Input		85-264 VAC, 47-63Hz, 1.5A		

Main Office Phone: +972-72-2500096 Fax: +972-72-2500097

sales@prizmatix.com

European Sales Office Phone: +44 (0) 77-9172-9592

Fax: +44 (0) 20-7681-2977 sales.europe@prizmatix.com

Azrieli Center, Holon, Israel

North America Sales Office

+1-(248)-436-8085 Phone: +1-(248)-281-5236 Fax:

sales.usa@prizmatix.com

Prizmatix

General Specifications

Operation temperature range	°C	10 - 35
Storage temperature range	°C	-10 - 55
Operating relative humidity (Non-condensing)	%	<90
Dimensions (L x W x H)	mm	197 x 174 x 80
Weight	g	750
Power adaptor dimensions (L x W x H)	mm	125 x 50 x 31.5
Power adaptor weight	g	300
Power Adaptor Safety		(R) : (M) : (E ← E ← (C ← C + E ← C ← E ← E ← E ← E ← E ← E ← E ← E ←
Fan noise	dBA	28.4

Optional Accessories

For more details on optional accessories please see:

https://www.prizmatix.com/optogenetics/Prizmatix-in-vivo-Optogenetics-Toolbox.htm

Please refer to the in-vivo Optogenetics system diagram at 1st page:

Rotary Joint [2]:

Prizmatix's Rotary Joint has very low torque and friction, with minimal impact on behavior. Prizmatix's Rotary Joint is specially designed for Optogenetics experiments with High NA detachable fibers equipped with FC connectors. Rotary Joint can be used with single or multiple output fibers simultaneously, enabling concurrent delivery of light to separate areas of the brain without loss of power or brightness. For more details please see: https://www.prizmatix.com/optogenetics/rotary-joint.htm

Fiber Optic Cannulae [3]:

Prizmatix Implantable Fiberoptic Cannulae / Ferrules allow direct light stimulation of certain deep brain regions in living animals. Each Cannula (implant) consists of a zirconia ferrule accommodating a high NA Silica/POF fiber, protruding from the zirconia ferrule at the specified length. Prizmatix offer standard cannulae for Mice and Ret and customized products including customized fiber protruding lengths without additional customization fees. For more details please see: https://www.prizmatix.com/optogenetics/OG-Cannulae.aspx

Single or Dual Fiber for bilateral activation [4] and Fiber Patch cords [5]

Prizmatix provides diverse fiber optics solutions for Optogenetics in-vivo. Made of silica, glass or polymer, these high NA fibers can be constructed to fit any research set-up with various combinations of connectors, ferrules, core diameters and lengths. Examples include single stainless steel coverings of bare tipped fibers, or Y-shaped fibers for simultaneous stimulation of two hemispheres. For more details please see: https://www.prizmatix.com/optogenetics/Fiberoptics-for-Optogenetics.htm

Pulser / PulserPlus pulse train generator module with Windows software [6]:

The Pulser - USB pulse train generator with user friendly software is an easy way to generate trains of pulses for Optogenetics activation directly from your computer. The Trigger-In input enables synchronization of Optogenetics activation with various experimental events. For more details please see: https://www.prizmatix.com/optogenetics/PulserPlus.htm

Main O	Main Office European Sales Office		North America Sales Office		
Phone:	+972-72-2500096	Phone: +44 (0) 77-9172-9592	Phone:	+1-(248)-436-8085	
Fax:	+972-72-2500097	Fax: +44 (0) 20-7681-2977	Fax:	+1-(248)-281-5236	
sales@p	zmatix.com sales.europe@prizmatix.com		sales.usa@prizmatix.com		
		Azrieli Center, Holon, Israel			